March 30, 2007

TO: Anne Leskinen, Dean PSME

FROM: Andrew LaManque, De Anza Research

Dianne Mak, Student Assistant

SUBJECT: EnableMath Survey, Winter 2007

A survey of EnableMath students was conducted during the last week of classes in Winter 2007. 262 students completed the survey online during lab time.

Important highlights include:

• 78% of students responded that this is their first math class using EnableMath.

- 34% (90 of 262) students selected that they needed to study more hours to get the grade they wanted than they actually studied.
- 88% of students agreed or strongly agreed that they "felt more engaged using EnableMath software"
- 81% of students agreed or strongly agreed that EnableMath "helped them learn more math than without the software."
- 82% of students agreed or strongly agreed that EnableMath helped to improve their grade. This result varied by the amount of time a student indicated they spent on homework: of the students that spent less than 5 hours on homework 83% (158 of 192) indicated EnableMath helped to improve their grade, compared with 79% (55 of 70) of the students that spent 5 hours or more on homework.
- 89% of students responded agree or strongly agree that they would take another math class with EnableMath. The rate was about 91% (173 of 191) for students who spent less than 5 hours on homework; 84% (59 of 70) for students who spent more than 5 hours on homework.
- 62% of students responded agree or strongly agree to the statement, "As a result of the CSI and the counselor presentation I am more likely to take advantage of college services.
- 39% of students agreed or strongly agreed that they did better in the class after learning the results of the CSI.
- 87% of students agreed or strongly agreed that they would recommend the EnableMath program to other students.

	0 hrs/w				5-9 hrs/ outside		10 pl hrs/w	eek	Tot Respo	
	Num	Per	Num	Per	Num	Per	Num	Per	Num	Per
How many hours per week (on average) do you spend doing math outside of the of the regular class/lab time?	8	3%	184	70%	61	23%	9	3%	262	100%
How many hours per week (on average) doing math outside of class/lab do you think are necessary to get the grade you want?	5	2%	122	47%	109	42%	26	10%	262	100%

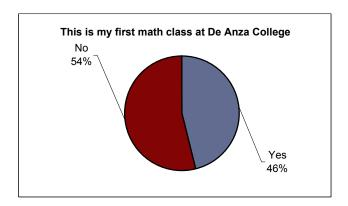
	Ye	s	N	lo	Total R	esponses
	Num	Per	Num	Per	Num	Per
This is my first math class at De Anza College	121	46%	141	54%	262	100%
This is my first math class using EnableMath	204	78%	57	22%	261	100%

	А		В		С		D		F		To Resp	tal onses
	Num	Per	Num	Per								
What grade do you expect to receive in this class?	97	38%	107	41%	49	19%	4	2%	1	0%	258	100%

							Ctusus	aul.	Т-1	1
	Strongly	Agree	Agr	ee	Disag	gree	Stron Disag		Tot Respo	
	Num	Per	Num	Per	Num	Per	Num	Per	Num	Per
I felt more engaged using EnableMath software	92	35%	138	53%	27	10%	4	2%	261	100%
EnableMath helped me learn more math than I would have without the software	92	35%	120	46%	44	17%	6	2%	262	100%
EnableMath helped to improve my grade	80	31%	133	51%	41	16%	8	3%	262	100%
I learned some facts from EnableMath that were not presented in the lecture	45	17%	122	47%	82	32%	11	4%	260	100%
I would take another math class with EnableMath	120	46%	112	43%	17	7%	12	5%	261	100%
I would recommend the EnableMath program to other students	123	47%	103	40%	22	8%	11	4%	259	100%
Completing the CSI was worth the time	34	13%	127	49%	76	29%	23	9%	260	100%
I learned something about myself while completing the CSI that will help me meet my goals at De Anza	28	11%	122	47%	84	32%	26	10%	260	100%
As I result of the CSI and the counselor presentation I am more likely to take advantage of college services	36	14%	126	48%	77	30%	21	8%	260	100%
I went to see a counselor with questions as a result of the CSI	18	7%	63	24%	131	51%	47	18%	259	100%
The feedback from the CSI helped me to do better in the class	18	7%	84	32%	111	43%	46	18%	259	100%

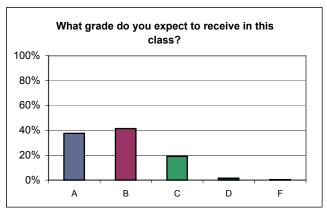
1. This is my first math class at De Anza College

Label	Frequency	Percent
Yes	121	46%
No	141	54%
Total Valid	262	100%
Total Missing	0	
Total	262	



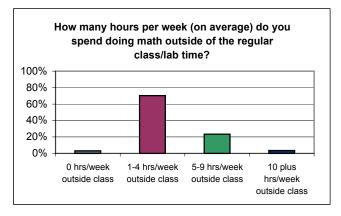
2. What grade do you expect to receive in this class?

Label	Frequency	Percent
A	97	38%
В	107	41%
С	49	19%
D	4	2%
F	1	0%
Total Valid	258	100%
Total Missing	0	
Total	262	



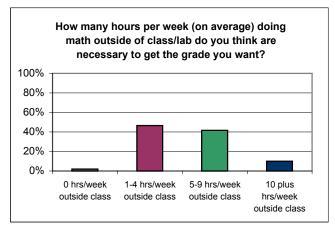
3. How many hours per week (on average) do you spend doing math outside of the regular class/lab time?

Label	Frequency	Percent
0 hrs/week outside class	8	3%
1-4 hrs/week outside class	184	70%
5-9 hrs/week outside class	61	23%
10 plus hrs/week outside class	9	3%
Total Valid	262	100%
Total Missing	0	
Total	262	



4. How many hours per week (on average) doing math outside of class/lab do you think are necessary to get the grade you want?

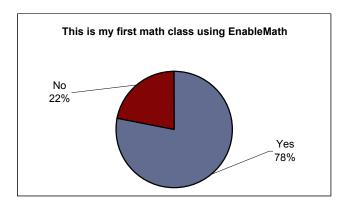
Label	Frequency	Percent
0 hrs/week outside class	5	2%
1-4 hrs/week outside class	122	47%
5-9 hrs/week outside class	109	42%
10 plus hrs/week outside class	26	10%
Total Valid	262	100%
Total Missing	0	
Total	262	



Please rate your experience with the EnableMath software this semester

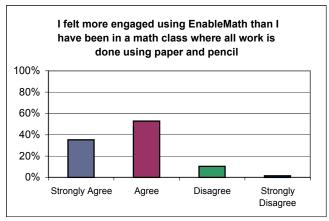
5. This is my first math class using EnableMath

Label	Frequency	Percent
Yes	204	78%
No	57	22%
Total Valid	261	100%
Total Missing	1	
Total	262	



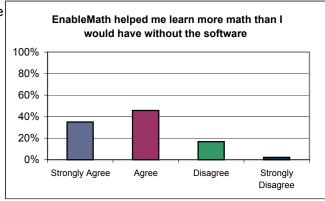
6. I felt more engaged using EnableMath software

Label	Frequency	Percent
Strongly Agree	92	35%
Agree	138	53%
Disagree	27	10%
Strongly Disagree	4	2%
Total Valid	261	100%
Total Missing	1	
Total	262	



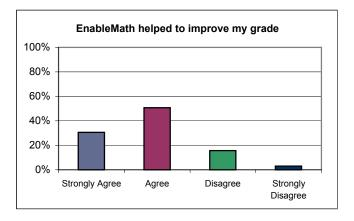
7. EnableMath helped me learn more math than I would have without the software

Label	Frequency	Percent
Strongly Agree	92	35%
Agree	120	46%
Disagree	44	17%
Strongly Disagree	6	2%
Total Valid	262	100%
Total Missing	0	
Total	262	



8. EnableMath helped to improve my grade

Label	Frequency	Percent
Strongly Agree	80	31%
Agree	133	51%
Disagree	41	16%
Strongly Disagree	8	3%
Total Valid	262	100%
Total Missing	0	
Total	262	



9. I learned some facts from EnableMath that were not presented in the lecture

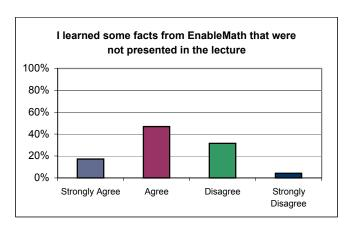
Label	Frequency	Percent
Strongly Agree	45	17%
Agree	122	47%
Disagree	82	32%
Strongly Disagree	11	4%
Total Valid	260	100%
Total Missing	2	
Total	262	

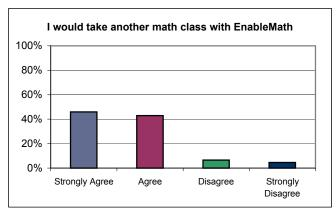
10. I would take another math class with EnableMath

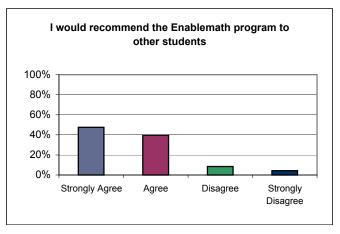
Label	Frequency	Percent
Strongly Agree	120	46%
Agree	112	43%
Disagree	17	7%
Strongly Disagree	12	5%
Total Valid	261	100%
Total Missing	1	
Total	262	

11. I would recommend the Enablemath program to other students

Label	Frequency	Percent
Strongly Agree	123	47%
Agree	103	40%
Disagree	22	8%
Strongly Disagree	11	4%
Total Valid	259	100%
Total Missing	3	
Total	262	



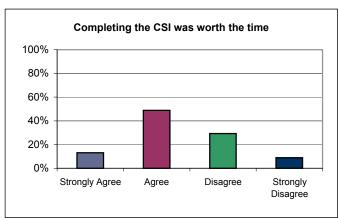




Please rate your experience with the Noel Levitz College Student Inventory Survey conducted at the beginning of the term

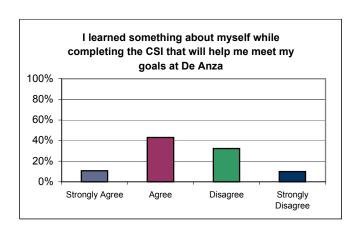
12. Completing the CSI was worth the time

Label	Frequency	Percent
Strongly Agree	34	13%
Agree	127	49%
Disagree	76	29%
Strongly Disagree	23	9%
Total Valid	260	100%
Total Missing	2	
Total	262	



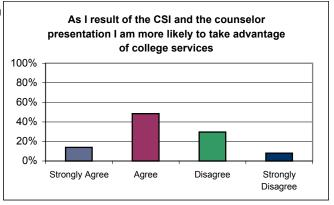
13. I learned something about myself while completing the CSI that will help me meet my goals at De Anza

Label	Frequency	Percent
Strongly Agree	28	11%
Agree	112	43%
Disagree	84	32%
Strongly Disagree	26	10%
Total Valid	260	100%
Total Missing	2	
Total	262	



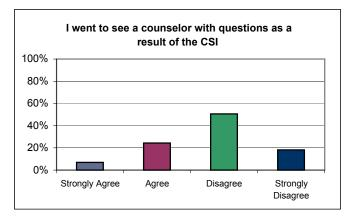
14. As I result of the CSI and the counselor presentation I am more likely to take advantage of college services

Label	Frequency	Percent			
Strongly Agree	36	14%			
Agree	126	48%			
Disagree	77	30%			
Strongly Disagree	21	8%			
Total Valid	260	100%			
Total Missing	2				
Total	262				



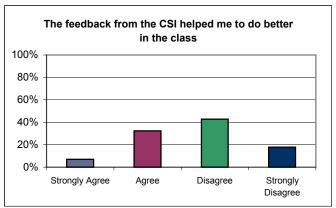
15. I went to see a counselor with questions as a result of the CSI

Label	Frequency	Percent
Strongly Agree	18	7%
Agree	63	24%
Disagree	131	51%
Strongly Disagree	47	18%
Total Valid	259	100%
Total Missing	3	
Total	262	



16. The feedback from the CSI helped me to do better in the class

Label	Frequency	Percent
Strongly Agree	18	7%
Agree	84	32%
Disagree	111	43%
Strongly Disagree	46	18%
Total Valid	259	100%
Total Missing	3	
Total	262	



The following section sorts the results by the students' response to the grade they expect to receive in the class

Expect a A in the class

	outside class outside class ou		5-9 hrs/week outside class outside clas			eek				
	Num	Per	Num	Per	Num	Per	Num	Per	Num	Per
How many hours per week (on average) do you spend doing math outside of the of the regular class/lab time?	5	5%	68	70%	22	23%	2	2%	97	100%
How many hours per week (on average) doing math outside of class/lab do you think are necessary to get the grade you want?	3	3%	58	60%	31	32%	5	5%	97	100%

	Yes		No		Yes No		Total Responses			
	Num	Per	Num	Per	Num	Per				
This is my first math class at De Anza College	55	57%	42	43%	97	100%				
This is my first math class using EnableMath	78	80%	19	20%	97	100%				

A Total
Responses
Num Per Num Per

What grade do you expect to receive in this class?

97 100% 97 100%

	Strongly Num	Agree Per	Agr Num	ee Per	Disag	gree Per	Stron Disag		Tot Respo	
I felt more engaged using EnableMath software	32	33%	57	59%	7	7%			96	100%
EnableMath helped me learn more math than I would have without the software	30	31%	57	59%	10	10%			97	100%
EnableMath helped to improve my grade	31	32%	50	52%	15	15%	11	1%	97	100%
I learned some facts from EnableMath that were not presented in the lecture	11	11%	41	43%	38	40%	6	6%	96	100%
I would take another math class with EnableMath	46	48%	42	44%	4	4%	4	4%	96	100%
I would recommend the EnableMath program to other students	46	48%	40	42%	6	6%	4	4%	96	100%
Completing the CSI was worth the time	11	11%	50	52%	25	26%	10	10%	96	100%
I learned something about myself while completing the CSI that will help me meet my goals at De Anza	14	15%	39	41%	31	32%	12	13%	96	100%
As I result of the CSI and the counselor presentation I am more likely to take advantage of college services	15	16%	41	43%	29	30%	11	11%	96	100%
I went to see a counselor with questions as a result of the CSI	10	11%	20	21%	48	51%	17	18%	95	100%
The feedback from the CSI helped me to do better in the class	8	8%	25	26%	41	43%	21	22%	95	100%

Expect a B in the class

	1-4 hrs/ outside		veek 5-9 hrs/week class outside class				To: Respo	
	Num	Per	Num	Per	Num	Per	Num	Per
How many hours per week (on average) do you spend doing math outside of the of the regular class/lab time?	77	72%	27	25%	3	3%	107	100%
How many hours per week (on average) doing math outside of class/lab do you think are necessary to get the grade you want?	47	44%	48	45%	12	11%	107	100%

	Ye	S	No)	Total R	esponses
	Num	Per	Num	Per	Num	Per
This is my first math class at De Anza College	55	51%	52	49%	107	100%
This is my first math class using EnableMath	92	87%	14	13%	106	100%

B Total
Responses
Num Per Num Per

What grade do you expect to receive in this class?

107 100% 107 100%

	Strongly Num	Strongly Agree Agree Num Per Num Per			Disagree Num Per		Strongly Disagree Num Per		Tot Respo	
I felt more engaged using EnableMath software	45	42%	50	47%	11	10%	1	1%	107	100%
EnableMath helped me learn more math than I would have without the software	44	41%	40	37%	22	21%	1	1%	107	100%
EnableMath helped to improve my grade	38	36%	51	48%	16	15%	2	2%	107	100%
I learned some facts from EnableMath that were not presented in the lecture	22	21%	52	49%	32	30%	1	1%	107	100%
I would take another math class with EnableMath	52	49%	44	41%	6	6%	5	5%	107	100%
I would recommend the EnableMath program to other students	53	50%	42	40%	7	7%	4	4%	106	100%
Completing the CSI was worth the time	16	15%	55	52%	27	25%	8	8%	106	100%
I learned something about myself while completing the CSI that will help me meet my goals at De Anza	11	10%	56	53%	29	27%	10	9%	106	100%
As I result of the CSI and the counselor presentation I am more likely to take advantage of college services	18	17%	54	51%	28	26%	6	6%	106	100%
I went to see a counselor with questions as a result of the CSI	6	6%	33	31%	48	45%	19	18%	106	100%
The feedback from the CSI helped me to do better in the class	9	8%	43	41%	39	37%	15	14%	106	100%

Expect a C or less in the class

	0 hrs/week outside class				outside class				To: Respo	tal onses
	Num	Per	Num	Per	Num	Per	Num	Per	Num	Per
How many hours per week (on average) do you spend doing math outside of the of the regular class/lab time?	3	6%	36	67%	11	20%	4	7%	54	100%
How many hours per week (on average) doing math outside of class/lab do you think are necessary to get the grade you want?	2	4%	16	30%	28	52%	8	15%	54	100%

	Yes	5	No)	Total Re	esponses
	Num	Per	Num	Per	Num	Per
This is my first math class at De Anza College	11	20%	43	80%	54	100%
This is my first math class using EnableMath	33	61%	21	39%	54	100%

С		D		F		Tota Respo	
Num	Per	Num	Per	Num	Per	Num	Per

What grade do you expect to receive in this class?

49 91% 4 7% 1 2% 54 100%

	Strongly Agree		Agr		Disag	gree	Stron Disag		Tot Respo	
	Num	Per	Num	Per	Num	Per	Num	Per	Num	Per
I felt more engaged using EnableMath software	13	24%	30	56%	9	17%	2	4%	54	100%
EnableMath helped me learn more math than I would have without the software	16	30%	22	41%	12	22%	4	7%	54	100%
EnableMath helped to improve my grade	8	15%	31	57%	10	19%	5	9%	54	100%
I learned some facts from EnableMath that were not presented in the lecture	11	21%	28	53%	10	19%	4	8%	53	100%
I would take another math class with EnableMath	20	37%	24	44%	7	13%	3	6%	54	100%
I would recommend the EnableMath program to other students	22	42%	19	36%	9	17%	3	6%	53	100%
Completing the CSI was worth the time	5	9%	21	39%	23	43%	5	9%	54	100%
I learned something about myself while completing the CSI that will help me meet my goals at De Anza	3	6%	24	44%	23	43%	4	7%	54	100%
As I result of the CSI and the counselor presentation I am more likely to take advantage of college services	2	4%	29	54%	19	35%	4	7%	54	100%
I went to see a counselor with questions as a result of the CSI	2	4%	8	15%	33	61%	11	20%	54	100%
The feedback from the CSI helped me to do better in the class			15	28%	29	54%	10	19%	54	100%

No Response

	1-4 hrs/week outside class		5-9 hrs		10 pl hrs/w outside	eek	To: Respo	
	Num	Per	Num	Per	Num	Per	Num	Per
How many hours per week (on average) do you spend doing math outside of the of the regular class/lab time?	3	75%	1	25%			4	100%
How many hours per week (on average) doing math outside of class/lab do you think are necessary to get the grade you want?	1	25%	2	50%	1	25%	4	100%

	Yes	S	ı	No	Total Respon		
	Num	Per	Num	Per	Num	Per	
This is my first math class at De Anza College			4	100%	4	100%	
This is my first math class using EnableMath	1	25%	3	75%	4	100%	

Num Per

	Strongly	Agree	Agr	ee	Disag	ıree	Stron Disag		Tot Respo	
	Num	Per	Num	Per	Num	Per	Num	Per	Num	Pei
I felt more engaged using EnableMath software	2	50%	1	25%			1	25%	4	100%
EnableMath helped me learn more math than I would have without the software	2	50%	1	25%			1	25%	4	100%
EnableMath helped to improve my grade	3	75%	1	25%					4	100%
I learned some facts from EnableMath that were not presented in the lecture	1	25%	1	25%	2	50%			4	100%
I would take another math class with EnableMath	2	50%	2	50%					4	100%
I would recommend the EnableMath program to other students	2	50%	2	50%					4	100%
Completing the CSI was worth the time	2	50%	1	25%	1	25%			4	100%
I learned something about myself while completing the CSI that will help me meet my goals at De Anza			3	75%	1	25%			4	100%
As I result of the CSI and the counselor presentation I am more likely to take advantage of college services	1	25%	2	50%	1	25%			4	100%
I went to see a counselor with questions as a result of the CSI			2	50%	2	50%			4	100%
The feedback from the CSI helped me to do better in the class	1	25%	1	25%	2	50%			4	100%

The following section sorts the results by the students' response to the number of hours spent outside the class on homework

Less than 5 hrs homework

					hrs/we		outsid		3 (5-9 hrs/we	ass o	10 plus hrs/wee utside d	k		otal ponse	
				N	um	Per	Num	Pe	r	Num	Per N	lum	Per	Num		Per
you spend	hours per week (or doing math outside ss/lab time?	average of the of	e) do the		8	4%	184	96%	6					192	10	0%
math outsi	hours per week (or de of class/lab do yo to get the grade you	ou think a	e) doing are		5	3%	118	61%	6	66 3	34%	3	2%	192	10	0%
							Y Num	es P	er	No Num) Pei	Total I	Respo	nses Per	_	
	This is my first m	ath class	at De	Anza (College		98	51	%	94	49%	192		100%	-	
	This is my first m						156	82		35	18%			100%		
	,	A			В		С			D		F		Fotal spons	202	
		Num	Per	Num	Per	r Nu		Per N	lun		Num	Per		•	Per	
What grad receive in	e do you expect to this class?	73	39%	77	41%	· ;	36 1	9%	2	2 1%	1	1%	18	9 10	00%	
				St	rongly A	Agree	. Α	gree		Disag	ıree	Stro Disa	ngly		To:	
				1	Num	Pe	r Nur	n F	Per	· Num	Per	Num	Р	er I	Num	
I felt more software	engaged using Ena	ableMath			64	34%	5 11	0 58	8%	. 16	8%	1	1	%	191	10
EnableMa would hav	th helped me learn e without the softwa	more mat	th than	I	64	33%		2 48	8%	32	17%	4	2	!%	192	10
EnableMa	th helped to improve	e my grad	de		55	29%	5 10	3 54	4%	31	16%	3	2	!%	192	10
I learned s	some facts from Ena	ableMath														
I would tal	presented in the lect ke another math cla				32	17%			8%		30%	9		5%	190	10
EnableMa	th commend the Enabl	leMath nr	ouram		87	46%	5 8	6 45	5%	12	6%	6	3	s%	191	10
to other st		leiviatii pi	ogram		93	49%	5 7	6 40	0%	15	8%	7	4	.%	191	10
Completin	g the CSI was worth	n the time)		22	12%	9	8 52	2%	53	28%	17	g	1%	190	10
I learned s completing goals at D	something about my g the CSI that will he e Anza	self while	eet my		22	12%	5 8	3 44	4%	65	34%	20	11	%	190	10
presentati	of the CSI and the on I am more likely of college services	to take	r		27	14%	. 8	6 45	5%	60	32%	17	g	1%	190	10
	see a counselor with		ıs as a		13	7%	5 4	5 24	4%	94	50%	37	20	1%	189	10
The feedb better in th	ack from the CSI he	elped me	to do		11	6%	5 5	6 30	0%	85	45%	37	20	1%	189	10

5 + hrs homework

	1-4 hrs/ outside		5-9 hrs		Total Responses			
	Num	Per	Num	Per	Num	Per	Num	Per
How many hours per week (on average) do you spend doing math outside of the of the regular class/lab time?			61	87%	9	13%	70	100%
How many hours per week (on average) doing math outside of class/lab do you think are necessary to get the grade you want?	4	6%	43	61%	23	33%	70	100%

	Ye	s	N	0	Total Response		
	Num	Per	Num	Per	Num	Per	
This is my first math class at De Anza College	23	33%	47	67%	70	100%	
This is my first math class using EnableMath	48	69%	22	31%	70	100%	

	А		В		С		D		Total Responses	
	Num	Per	Num	Per	Num	Per	Num	Per	Num	Per
NAII										
What grade do you expect to receive in this class?	24	35%	30	43%	13	19%	2	3%	69	100%

	Strongly Agree		Agree		Disagree		Strongly Disagree		Total Responses	
	Num	Per	Num	Per	Num	Per	Num	Per	Num	Per
I felt more engaged using EnableMath software	28	40%	28	40%	11	16%	3	4%	70	100%
EnableMath helped me learn more math than I would have without the software	28	40%	28	40%	12	17%	2	3%	70	100%
EnableMath helped to improve my grade	25	36%	30	43%	10	14%	5	7%	70	100%
I learned some facts from EnableMath that were not presented in the lecture	13	19%	30	43%	25	36%	2	3%	70	100%
I would take another math class with EnableMath	33	47%	26	37%	5	7%	6	9%	70	100%
I would recommend the EnableMath program to other students	30	44%	27	40%	7	10%	4	6%	68	100%
Completing the CSI was worth the time	12	17%	29	41%	23	33%	6	9%	70	100%
I learned something about myself while completing the CSI that will help me meet my goals at De Anza	6	9%	39	56%	19	27%	6	9%	70	100%
As I result of the CSI and the counselor presentation I am more likely to take advantage of college services	9	13%	40	57%	17	24%	4	6%	70	100%
I went to see a counselor with questions as a result of the CSI	5	7%	18	26%	37	53%	10	14%	70	100%
The feedback from the CSI helped me to do better in the class	7	10%	28	40%	26	37%	9	13%	70	100%